

## Japan Market Memo

(No.069)

For information only

19 January 2018

Today's

**Japanese Equity Market Outlook** 

## Long-term earnings growth drives Japanese small-cap stocks higher

# Point 1

### **Year 2018 started with strong** Japanese equity market

#### Pace of stock price hike slowed lately

■ Entering year 2018, Japanese stock market started with strong tone alongside with global stock markets. Nikkei 225 which surpassed record high of late 90's last year continued to renew its record high. After 10th of January, pace of stock price hike slowed due to stronger JPY.

## Point 2

### **Strong Japanese small-cap** index supported by favorable demand and supply conditions

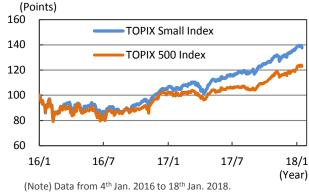
- Japanese small-cap index (TOPIX Small Index) rose sharply by +30.2% YoY higher than that of Japanese large-cap index (TOPIX 500 Index) which rose +18.5 YoY. The small-cap index was supported by favorable demand and supply conditions. Since year 2017, money has been flowing into Japanese emerging equity market such as TSE2 and JASDAQ by way of investment trust funds.
- However, valuation looks rather expensive such as P/E Ratio (Forecast) as of 18th January was 16.5 times which was higher than that of past 3 year average (14.4 times).

#### **Future Outlook**

### Long-term earnings growth is expected to drive Japanese small-cap stocks higher

- In 2018, the global economy is expected to be strong. Japanese economy is also likely to grow led by export and capex. Japanese stock market may enter into new bull market phase as upward revision of Japanese corporate earnings are expected.
- The fascination of Japanese small-cap stocks is its relatively higher earnings growth. Earnings per share of Japanese small-cap stocks for year 2019 and 2020 are forecast to show double digit growth, which are higher than those of Japanese large-cap stocks. Japanese small-cap stocks will likely be strong supported by favorable demand and supply conditions and long-term earnings growth.

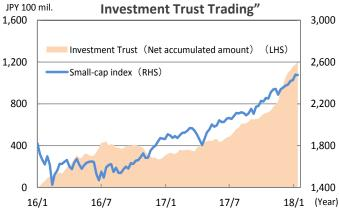
#### "Performance Comparison by Size"



Small-cap index is TOPIX Small Index and largecap index is TOPIX 500 Index.

(Source) SMAM, based on Bloomberg L. P. data.

#### "Net Accumulated Amount of **Investment Trust Trading**"

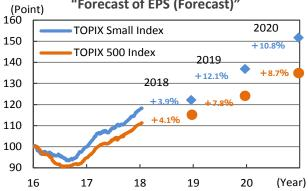


(Note) Data: Small-cap Index is from 1st week of Jan. 2016 to 3rd week of Jan. 2018. Investment Trust (Net accumulated amount) is till 2<sup>nd</sup> week of Jan. 2018. Accumulated amount from January 2016.

Investment Trust (Net accumulated amount) is the total amount of TSE2, JASDAQ and TSE Mothers.

(Source) SMAM, based on Bloomberg L. P. data.

## "Forecast of EPS (Forecast)"



(Note) Data from Jan.-Mar. 1995 to Jul.-Sep. 2017. (Source) SMAM, based on the Cabinet Office, Japan data.



#### **Disclaimer**

#### Please read this disclaimer carefully.

- This material is for non-Japanese institutional investors only.
- The research and analysis included in this report, and those opinions or judgments as outcomes thereof, are intended to introduce or demonstrate capabilities and expertise of Sumitomo Mitsui Asset Management Company, Ltd. (hereinafter "SMAM"), or to provide information on investment strategies and opportunities. Therefore this material is not intended to offer or solicit investments, provide investment advice or service, or to be considered as disclosure documents under the Financial Instruments and Exchange Law of Japan.
- The expected returns or risks in this report are calculated based upon historical data and/or estimated upon the economic outlook at present, and should be construed no warrant of future returns and risks.
- Past performance is not necessarily indicative of future results.
- The simulated data or returns in this report besides the fund historical returns do not include/reflect any investment management fees, transaction costs, or re-balancing costs, etc.
- The investment products or strategies do not guarantee future results nor guarantee the principal of investments. The investments may suffer losses and the results of investments, including such losses, belong to the client.
- The recipient of this report must make its own independent decisions regarding investments.
- The opinions, outlooks and estimates in this report do not guarantee future trends or results. They constitute SMAM's judgment as of the date of this material and are subject to change without notice.
- The awards included in this report are based on past achievements and do not guarantee future results.
- The intellectual property and all rights of the benchmarks/indices belong to the publisher and the authorized entities/individuals.
- This material has been prepared by obtaining data from sources which are believed to be reliable but SMAM can not and does not guarantee its completeness or accuracy.
- All rights, titles and interests in this material and any content contained herein are the exclusive properties of SMAM, except as otherwise stated. It is strictly prohibited from using this material for investments, reproducing/copying this material without SMAM's authorization, or from disclosing this material to a third party.

Registered Number: Kanto Local Finance Bureau (KINSHO) No.399
Member of Japan Investment Advisers Association, The Investment Trusts Association, Japan and Type II Financial Instruments Firms Association
© Sumitomo Mitsui Asset Management Company, Limited