Japanese Stock Market Outlook

SMAM monthly comments & views

- March 2017 -



Executive summary

> Japanese Economy

SMAM's GDP growth forecast was unchanged from the last month. Japanese GDP growth is forecast to be faster than estimated potential growth rate around 0.7%. Despite remaining uncertainties, Trump policies in US are expected to stimulate US economy and spread positive effects to global economies including Japan.

- Japanese exports have been growing rather strongly helped by recovery in China and Asia. Exports to US are moving sideways while exports to EU have been declining.
- Major risk for the Japanese economy will be overseas factors such as a) border tax in US becoming real and b) political turmoil in Europe caused by Brexit negotiation between UK and EU, and many important elections in Europe.

Japanese Stock Markets

Japanese stock market is expected to gradually move up led by strong US stock market. Earnings forecast will continue rising, which should make Japanese stock market valuation more attractive as the time passes. Overseas economies are growing rather strongly, which would support the industrial production in Japan.

- Japanese equities will be supported by improving fundamentals in the long-term. Double digit earnings growth is forecast for FY2017 and upward revision can be expected. BOJ is likely to keep extra-easy monetary policies and further fiscal stimulus can be expected.
- The biggest risk will be how Trump policies could affect the Japanese industries if border tax or other protectionist measures are actually implemented.

Outlook for Japanese Economy

SMAM economic outlook for FY16-18

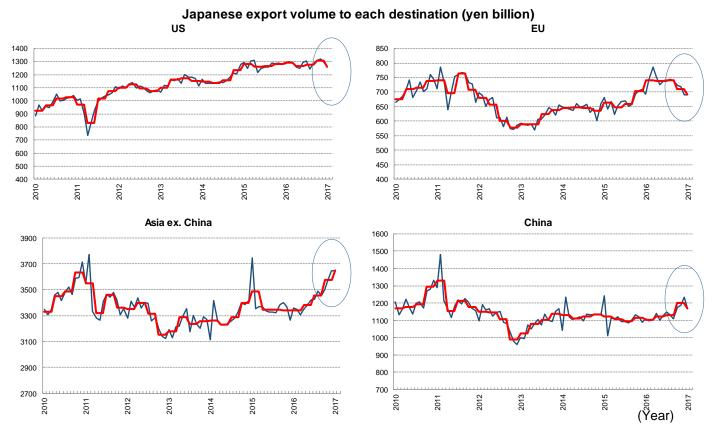
- SMAM's GDP growth forecast was unchanged from the last month.
- Japanese GDP growth is forecast to be faster than estimated potential growth rate around 0.7%.
- Despite remaining uncertainties, Trump policies in US are expected to stimulate US economy and spread positive effects to global economies including Japan.

(YoY %)	FY13	FY14	FY15	FY16E	FY17E	FY18E
Real GDP growth	2.6%	-0.4%	1.3%	1.2%	1.1%	0.9%
Private Consumption Expenditure	2.7%	-2.7%	0.5%	0.6%	0.5%	0.6%
Private Housing Investment	8.3%	-9.9%	2.7%	6.1%	0.5%	1.0%
Private Capital Investment	7.0%	2.5%	0.6%	1.7%	1.8%	2.1%
Public Consumption Expenditure	1.7%	0.4%	2.0%	0.8%	1.2%	0.8%
Public Capital Investment	8.6%	-2.1%	-2.0%	-2.0%	4.6%	0.2%
Net Exports (contrib. to GDP growth)	-0.5%	0.6%	0.2%	0.6%	0.3%	0.2%
Exports	4.4%	8.8%	0.8%	2.6%	3.7%	2.4%
Imports	7.1%	4.2%	-0.2%	-1.0%	1.6%	1.4%
Nominal GDP	2.6%	2.1%	2.8%	1.3%	1.7%	1.7%
GDP Deflator	0.0%	2.5%	1.4%	0.0%	0.6%	0.7%
Industrial Production	3.0%	-0.4%	-1.4%	1.5%	3.5%	2.5%
CPI (excl. fresh food)	0.8%	0.9%	-0.0%	-0.3%	0.7%	0.7%

Notes: E=SMAM forecasts. SMAM views are as of Feb. 15th, 2017 and subject to updates thereafter without notice (%, YoY except Net Exports) (Source) Cabinet Office, Bank of Japan, Ministry of Economy, Trade and Industry, Ministry of Internal Affairs and Communications, SMAM forecasts

Japanese exports continue to grow and Asia and China are the main growing destinations

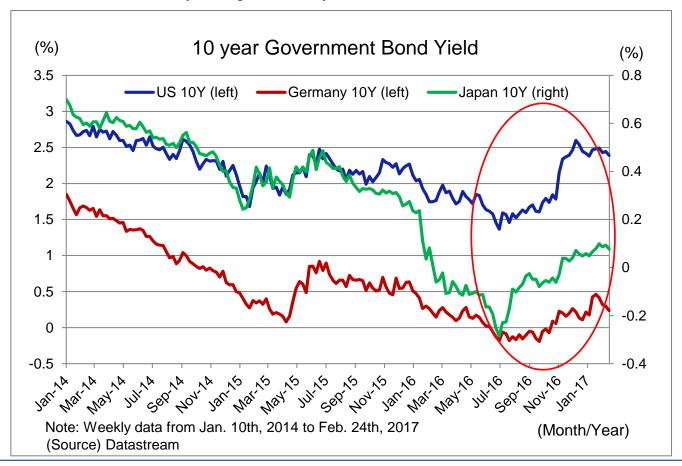
- Japanese exports have been recovering rather strongly helped by recovery in China and Asia.
- Exports to US are moving sideways while exports to EU have been declining.



Note: Blue lines are for monthly and red lines are for quarterly data. Data is monthly from Jan 2010 to Jan. 2017. (Source) Ministry of Finance, Bank of Japan

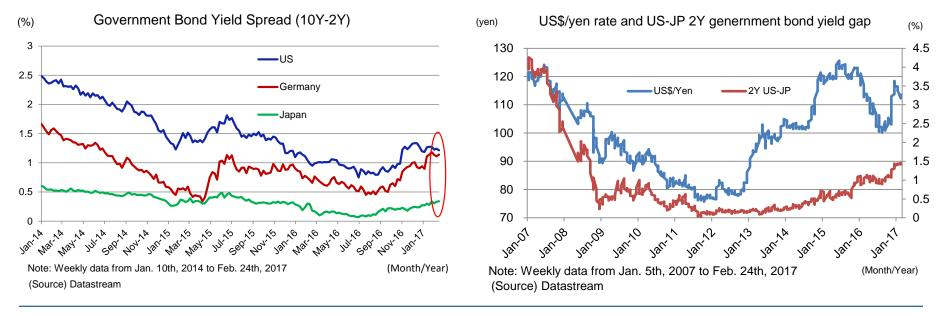
Is it really possible for BOJ to control long-term yield at extremely low level?

- 10Y Japanese Government Bond yield (JGB) is kept at still very low level by BOJ at less than 0.1% as BOJ's controlling target is "around 0%".
- When the scale is magnified for JGB and compared to US and German bond yields, it becomes apparent that upward pressure is simultaneously acting on these yields.



Expected stimulative Trump policies in US should make US\$ fundamentally strong

- US interest rates eased a little recently, which stopped the strengthening of US\$ for a while.
- US government may not be in favor of strong US\$, however, expected stimulative policies would make US\$ strong in the long run.



Trump policy: Is the border tax in US going to be real?

- In Japan, the probability of the border tax in US becoming real is not highly rated. This is one of the biggest risk for Japanese economy and corporate earnings.
- Auto is by far the largest source of trade deficit with Japan and deficit on Electrical goods & parts comes second. Deficits on the latter will be actually larger if electric parts used in goods made in China and exported to US are added.

Trade deficits of US

from Jan. to Dec. 2016 USD bil vs. China USD bil vs.Japan STIC Trade STIC Trade Category Category code balance code balance 76 Telecommunications -79.7 78 Auto -47.6 eauipment 75 Office machines 77 Electrical goods & parts -62.7-8.0 3 3 89 Other manufacturing -49.8 74 General machinery -7.0 77 Electrical goods & parts 71 Power-generating machinery -34.24 -6.3 5 5 72 Specialized machinery -6.3 84 apparel -31.5 6 82 Furniture 6 -21.8 75 Office machines -2.8 69 Other metal goods 7 -18.2 73 Metalworking machinery -2.48 74 General machinery -15.9 8 88 Photographic apparatus -2.0 85 Footwear -14.7 9 62 Rubber products -1.8 10 10 65 Textile -10.5 67 Iron & steel -1.6 -85.8 Top 10 total -339.0 Top 10 total Total trade balance -347.0 Total trade balance -68.9

(Source) US Census and compiled by SMAM

Political events should gather attention in 2017

- Real economic policies in US will take some time to be decided after debates in congress after the statements made by President Trump in February and March.
- Europe is going to face important events such as notification of Brexit, elections in France, Germany and other countries.

Schedule of key events in 2017

Month	Region/Country	Events	Notes
IFebruary —	Japan	First estimate of 4Q 2016 GDP	
	US	(28th) State of the Union Address	Trump policy becomes clearer.
March	US	The Budget Message of The President	Fiscal plan of the Trump White House is going to be revealed.
	Japan	Convention of the Liberal Democratic Party	Extend maximum party leadership from 2 terms running?
		Spring wage negotiations	
		Budget for FY2017 to be approved	
		Action plan for changing working practice	"Premium Friday" started in 24th Feb. and many workers left office early.
	Netherlands	General election	
	UK	Notification of exiting EU?	
April J	IJapan	BOJ Tankan business report	
		BOJ perspective report	
Apr or May	France	Presidential election	
June	Japan	Ordinary Session of National Diet ends	
	Japan	Election for the Tokyo Metropolitan Assembly	
	France	Lower house election	
July	Global	G20 meeting	
August	Germany	General election	

(Source) Various publications, assembled by SMAM

Outlook for Japanese Stock Markets

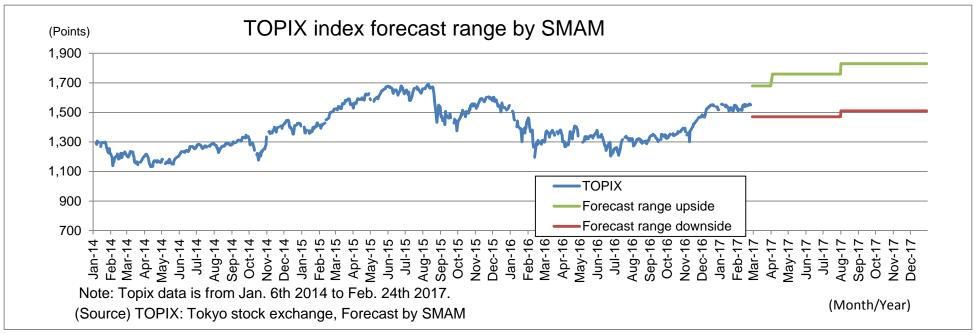
Stock market outlook: Waiting for the real Trump policies to take shape

SMAM short-term view

Japanese stock market is expected to gradually move up led by strong US stock market. Earnings forecast will continue rising, which should make Japanese stock market valuation more attractive as the time passes. Overseas economies are growing rather strongly, which would support the industrial production in Japan.

Longer-term outlook (6-months and beyond)

Japanese equities will be supported by improving fundamentals in the long-term. Double digit earnings growth is forecast for FY2017 and upward revision can be expected. BOJ is likely to keep extra-easy monetary policies and further fiscal stimulus can be expected. Risks are how Trump policies could affect the Japanese industries if border tax or other protectionist measures are actually implemented.



Note: SMAM's projection is as of Feb. 17th, 2017 and subject to updates without notice.

Base scenario & Upside / Downside risks for our forecasts

Our Base Scenario is assuming the following views:

- Practical Trump trade policies are made and serious trade disputes can be avoided.
- Expansionary policies in US keep global economies on a growth path.
- Japan's private consumption to grow mildly supported by wage growth.
- Japanese yen does not get extremely stronger beyond 100 yen against US\$.
- Further fiscal stimulus will be made and extra easy monetary policy should sustain economic growth in Japan.

Upside Risks include:

- Stronger-than-expected global growth.
- Stronger-than-expected measures by the Abe government.

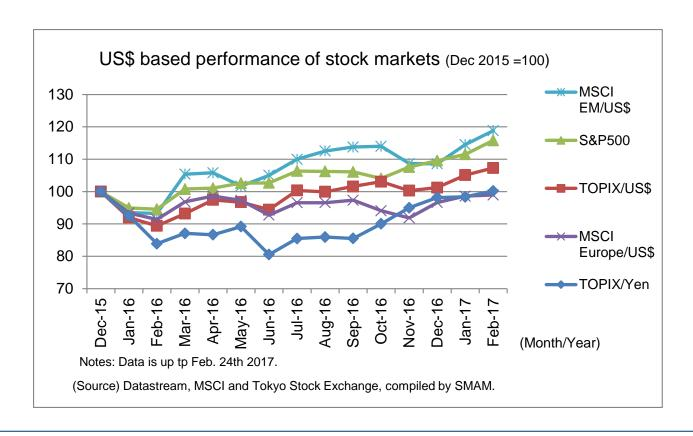
Downside Risks include:

- Confrontational foreign policies taken by Trump presidency shake global trades and deepen geo-political tensions.
- Populism gains in Europe further destabilizing EU.
- Unexpectedly large impact from the process of US monetary policy normalization.
- Rekindled concern over emerging economies including China.

Note: SMAM's projection is as of Feb. 17th, 2017 and subject to updates without notice.

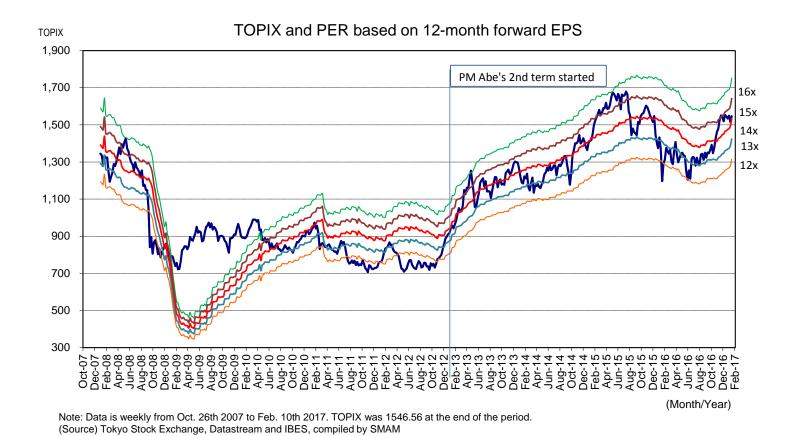
Global stock market rally has continued in 2017 so far

- Globally, major stock market indices continued to rise in US\$ terms.
- Emerging market showed a sharp recovery meanwhile European market is lagging. Probably, political uncertainties are casting shadow over the investors' sentiment.



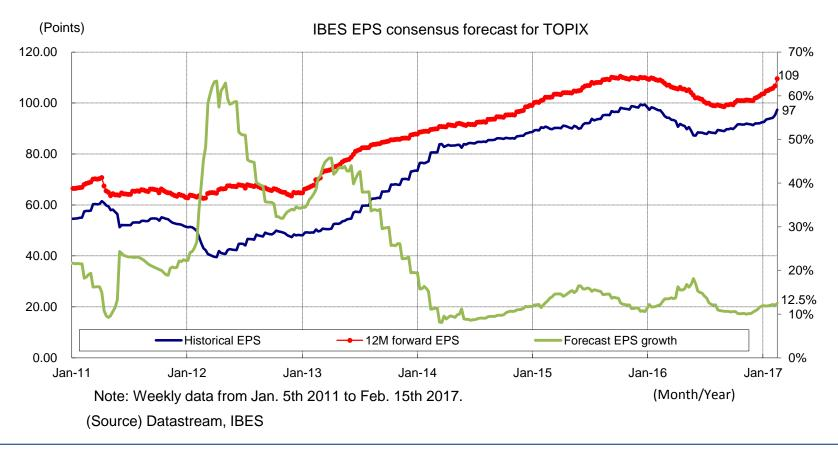
PER (Price Earnings Ratio) came down to 14x due to higher EPS forecast

From 30th Dec 2016 to February 10th 2017, PER came down from 14.69x to 14.12x, whereas TOPIX rose from 1518.61 to 1546.56. Japanese stock market valuation in TOPIX is at the middle of the range between 12x and 16x after PM Abe's second term began.



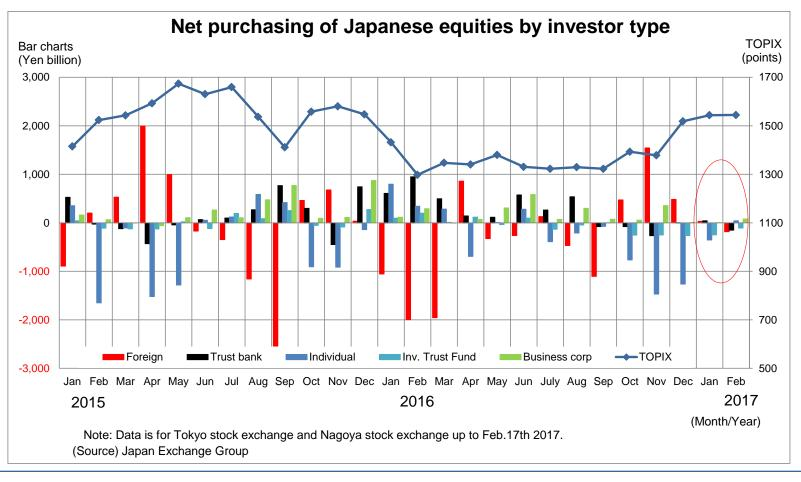
EPS forecasts by analysts continue to expand

- Latest 12M forward EPS forecast moved up over 109, and it is less than 1 point from the highest level reached in December 2015.
- 12.5% EPS growth is forecast in the coming 12 months.



Investors activities slowed so far this year

After the Trump rally, investors are waiting for the real Trump policies.



Disclaimer

Please read this disclaimer carefully.

- This material is for non-Japanese institutional investors only.
- The research and analysis included in this report, and those opinions or judgments as outcomes thereof, are intended to introduce or demonstrate capabilities and expertise of Sumitomo Mitsui Asset Management Company, Ltd. (hereinafter "SMAM"), or to provide information on investment strategies and opportunities. Therefore this material is not intended to offer or solicit investments, provide investment advice or service, or to be considered as disclosure documents under the Financial Instruments and Exchange Law of Japan.
- The expected returns or risks in this report are calculated based upon historical data and/or estimated upon the economic outlook at present, and should be construed no warrant of future returns and risks.
- Past performance is not necessarily indicative of future results.
- The simulated data or returns in this report besides the fund historical returns do not include/reflect any investment management fees, transaction costs, or re-balancing costs, etc.
- The investment products or strategies do not guarantee future results nor guarantee the principal of investments. The investments may suffer losses and the results of investments, including such losses, belong to the client.
- The recipient of this report must make its own independent decisions regarding investments.
- The opinions, outlooks and estimates in this report do not guarantee future trends or results. They constitute SMAM's judgment as of the date of this material and are subject to change without notice.
- The awards included in this report are based on past achievements and do not guarantee future results.
- The intellectual property and all rights of the benchmarks/indices belong to the publisher and the authorized entities/individuals.
- This material has been prepared by obtaining data from sources which are believed to be reliable but SMAM can not and does not guarantee its completeness or accuracy.
- All rights, titles and interests in this material and any content contained herein are the exclusive properties of SMAM, except as otherwise stated. It is strictly prohibited from using this material for investments, reproducing/copying this material without SMAM's authorization, or from disclosing this material to a third party.

Registered Number: Kanto Local Finance Bureau (KINSHO) No.399

Member of Japan Investment Advisers Association, The Investment Trusts Association, Japan and Type II Financial Instruments Firms Association © Sumitomo Mitsui Asset Management Company, Limited