For institutional investors only



Asia Macro & Market Outlook

4Q 2020 Edition

16 Oct 2020



Directory

Macro Outlook

•	Summary	P2
•	China	Р3
•	NIEs 4	P4
•	ASEAN 5	P5
•	India	P6
•	Oceania	P7
•	Forecasts: GDP. CPI, and policy rate	P8

Equity Markets Outlook

•	3Q20 market review	P9
•	Summary	P10
•	EPS and EPS revision	P11 - 12
•	Valuation band	P13 - 16
•	China	P17
•	India	P18
•	NIEs 4	P19
•	ASEAN 5	P20
•	Oceania	P21

Introduction of Asia Research Center P22

Summary

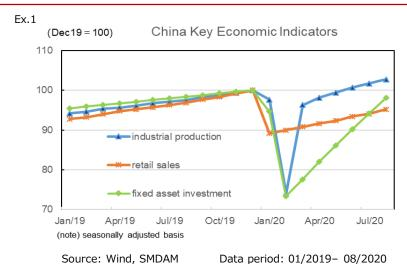
- Chinese economy should come back to potential growth in 4Q20, with policy stance shifting to neutral.
- NIEs 4 economies should continue to improve, driven by external demand.
- ASEAN 5 recovery should be dragged by new waves of Covid-19 outbreak and political uncertainties.
- We expect Reserve Bank of India to resume rate cut in Dec to boost economic revival.
- We expect Reserve Bank of Australia to cut policy interest rate in Nov.

(Note) Outlook as of 14 October 2020; subject to update thereafter without notice.

China – Coming back to potential growth

- We expect economic growth to come back to around 6% in 4Q20, near potential growth.
- Both manufacturing and non-manufacturing sectors should continue upside momentum.
- Monetary policy should be neutral to maintain liquidity at current level. We see limited chance for further easing or tightening.

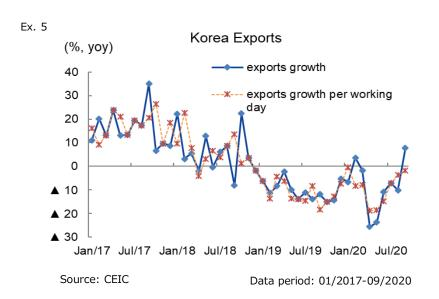


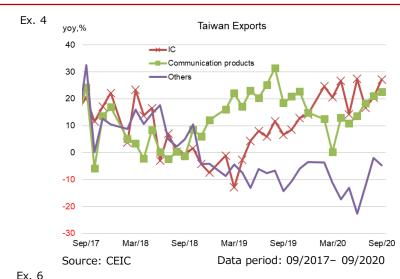


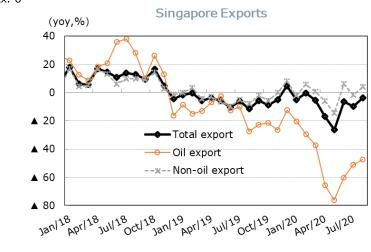
Ex. 3 China's interest rate corridor 5.0 4.5 Excessive reserve deposit rate — 7D reverse repo 4.0 O/N SLF DR007(20D MA) 3.5 3.0 2.5 2.0 1.5 1.0 0.5 0.0 Oct/15 Oct/16 Oct/17 Oct/18 Oct/19 Oct/20 Data period: 10/2015- 10/2020 Source: Wind, SMDAM

NIEs 4 – Export-driven recovery

- NIEs 4 recovery has been supported by rebounding exports.
- NIEs 4 exports are likely to maintain solid growth as tech peak season arrives.
- Domestic demand recovery still depends on local Covid-19 containment.







Source: Wind

Data period: 01/2018- 08/2020

ASEAN 5 – Bumpy road for recovery

- New waves of Covid-19 outbreaks in Malaysia, Indonesia, and the Philippines should drag recovery pace.
- Political uncertainties in Thailand and Malaysia should weigh on business sentiments.
- We expect rate cuts in 4Q20 in the Philippines and Vietnam as inflation pressure eases.
- Central banks in Thailand, Indonesia, and the Philippines may shift to QE to support proactive fiscal policy.

Ex. 8

Political uncertainties

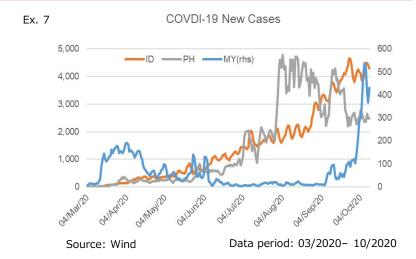
Thailand:

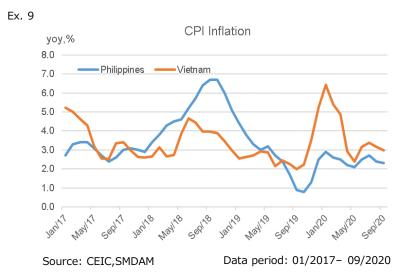
- Power struggle between Prime Minister Prayuth and Deputy Prime Minister Prawit, which could result in conflicts inside the military.
- Protest against incumbent government and the monarchy system, which could turn into social unrests.

Malaysia:

- Opposition leader Anwar claimed to have majority support in the Parliament, which could lead to a snap-election.
- Fiscal budget scheduled in early Nov may be delayed.

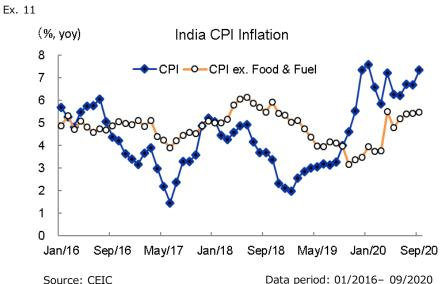
Source: SMDAM

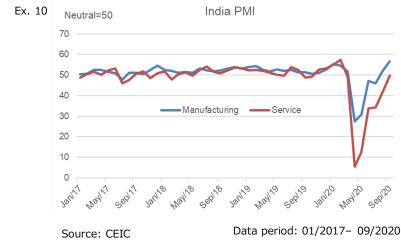


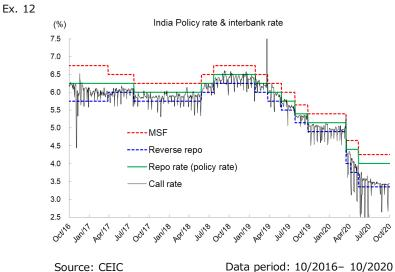


India - Monetary easing needed to revive growth

- Economy has entered recovery phase, but the pace is moderate while service sectors lag behind manufacturing sectors.
- CPI inflation remains elevated due to supply shock, but should gradually ease in 2H of FY20/21.
- RBI gave dovish guidance that it would remain accommodative and prioritize supporting growth.
- We expect another 50bp rate cut in Dec, with on-hold risk because onion prices may rise further, which should fuel inflation expectation.

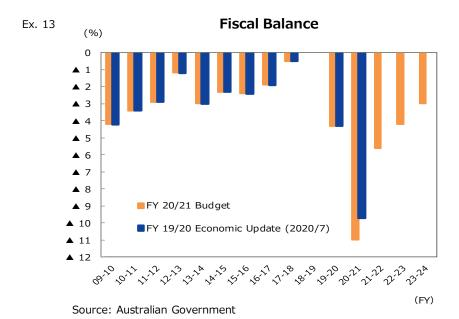


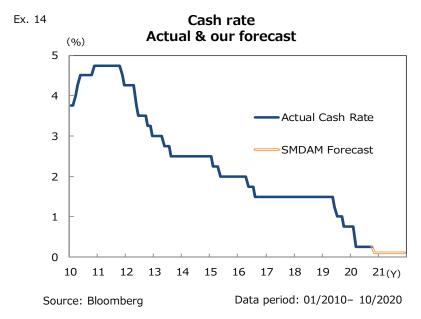




Oceania – Rate cut in 4Q20

- We expect a 15bp rate cut (0.25%→0.10%) at Australia's Nov MPC.
- Government projected cash deficit of A\$213.7bn (11.0% of GDP) in FY 2020/21 and A\$112.0bn (5.6% of GDP) in FY 2021/22.
- We expect economic growth to come back to +2.8% in 2021, after going through its first recession since 1991 in year 2020.
 - Upside risk: Better household consumption and capital investment in case of vaccine success.
 - Downside risk: Additional lockdown in Melbourne, tensions with China could affect goods export as well as the number
 of inbound international students.





(Note) This analysis is as of 14 Oct 2020; subject to update thereafter without notice.

Macro Outlook

Forecasts: GDP, CPI, and policy rate

Ex.15														
		GDP			CPI			Policy Rate						
		2019	2020	2021	2019	2020	2021	2019	2020	2021	2020			
											1Q	2Q	3Q	4Q
China		6.1	2.6	9.3	2.9	2.8	1.9	4.15	3.85	3.85	4.05	3.85	3.85	3.85
	India	4.2	-11.8	13.0	4.8	5.5	3.6	5.15	3.50	3.25	4.40	4.00	4.00	3.50
N	Korea	2.0	-0.7	3.4	0.4	0.6	1.7	1.25	0.50	0.50	0.75	0.50	0.50	0.50
I 4	Taiwan	2.7	1.0	3.7	0.6	-0.1	1.5	1.375	1.125	1.125	1.125	1.125	1.125	1.125
E '	Singapore	0.7	-5.7	4.9	0.6	-0.2	1.4							
S	Hong Kong	-1.2	-7.2	5.7	2.9	0.4	2.2							
А	Indonesia	5.0	-2.3	5.3	2.8	2.1	2.7	5.00	4.00	4.00	4.50	4.25	4.00	4.00
S	Thailand	2.4	-7.4	5.0	0.7	-0.9	0.9	1.25	0.50	0.50	0.75	0.50	0.50	0.50
E A N 5	Malaysia	4.3	-7.4	7.0	0.7	-1.2	1.7	3.00	1.75	1.75	2.50	2.00	1.75	1.75
	Philippines	5.9	-10.2	7.4	2.5	2.6	2.9	4.00	1.75	1.75	3.25	2.25	2.25	1.75
	Vietnam	7.0	2.6	7.6	2.8	3.7	3.1	6.00	4.00	4.00	5.00	4.50	4.50	4.00
Australia		1.8	-4.1	2.8	1.6	0.7	1.4	0.75	0.10	0.10	0.25	0.25	0.25	0.10

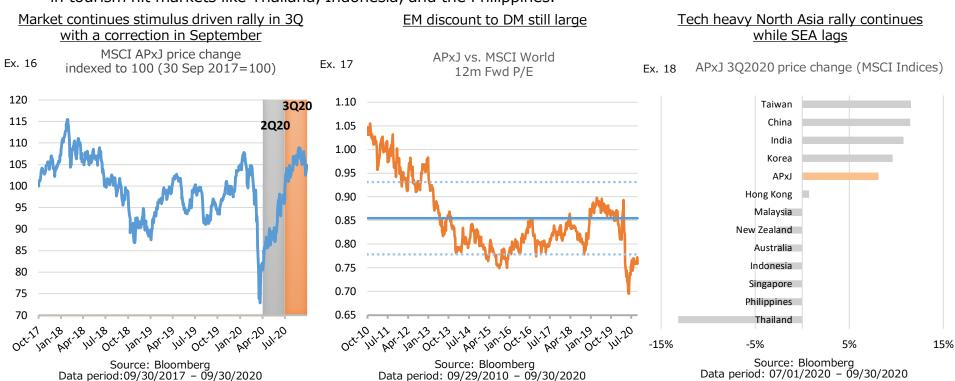
(Note) Forecasts as of 14 Oct 2020; subject to update thereafter without notice. Figures in yellow are actual y-o-y growth figures; others are forecast.

Source: SMDAM



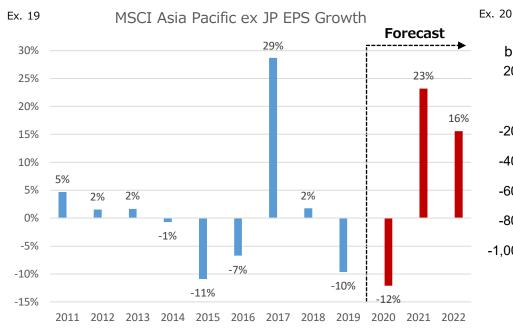
3Q20 Market review – Recovery of North & South diverges

- Towards the end of the third quarter, we saw a correction after almost six months of stimulus driven rally which brought the MSCI APAC ex-Japan index back to pre-Covid level.
- The valuation gap between APxJ and developed markets narrowed post rebound, but remains attractive at 1 STD below 10-year average. This is partially due to difference in sector weightings between the two indices, as MSCI World is comparatively heavy on tech and light on financials.
- Performance in Asia diverged as India and North Asia continued their rebound while Southeast Asia lagged. China, Taiwan, and Korea saw a rebound in economic activity as Covid-19 was quickly contained, while the prolonged halt in tourism hit markets like Thailand, Indonesia, and the Philippines.

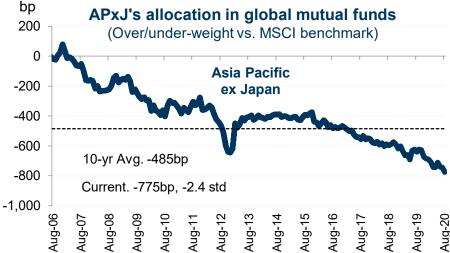


Summary – Awaiting earnings recovery past 2020

- After the unexpected interruptions to the economy in 2020, EPS growth is expected to bounce back on low base effect well into 2022, which the market has largely priced in with current valuations (page 14).
- Underweighting of APxJ among global mutual funds continues as large US tech companies grew bigger during Covid lockdowns, drawing in more funds. However, Asia Pacific, being home to many world-leading tech names, is also well positioned to capture the acceleration of tech adoption.
- Upcoming US election will create some volatility. This election is perhaps more sensitive than others given the incumbent president's controversial character. However, we expect market to gradually test the peak post election as uncertainty subsides and earnings recover.



Source: Factset
Data retrieved October 13th 2020



Note: Global funds include both global & global ex-USA mandates.

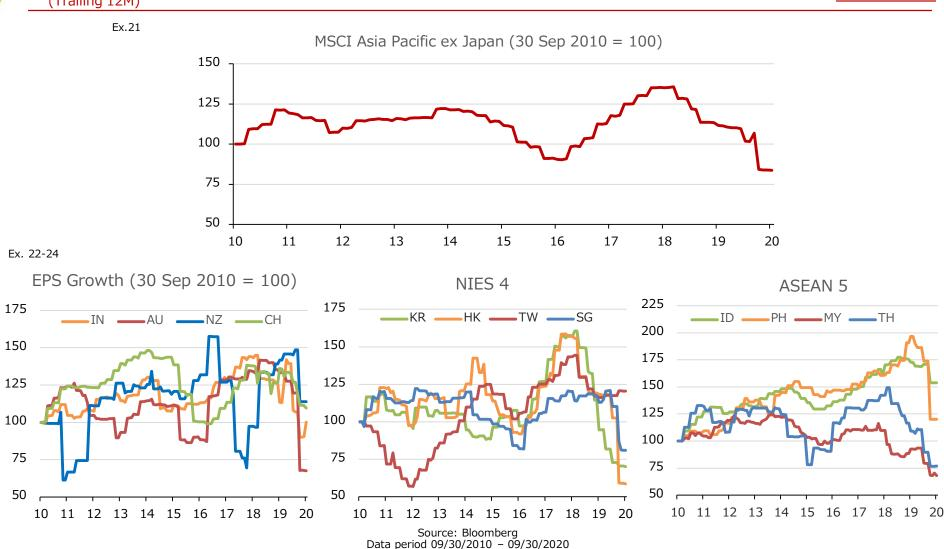
Total AUM = US\$ 1.7tn.

Global mutual funds further underweight in APxJ

Source: EFPR, FactSet, MSCI, Goldman Sachs Global Investment Research Data period: 08/31/2006 – 08/01/2020

EPS - Covid-19 disruptions priced in, recovery ahead

(Trailing 12M)



EPS revision – Optimistic for 2021

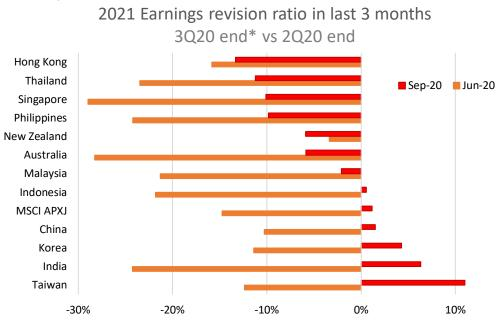
- Market exhibits optimism for 2021 as APxJ EPS revision rose slightly in beginning of 4Q from 12 weeks ago. Projection for EPS recovery in NZ and Australia is especially buoyant as Covid-19 restrictions fade in Australia while the government provides strong support.
- Revision ratio number of positive vs. negative revisions reverses course for India, North Asia. Tourism dependent Southeast Asia lags. However, any upcoming relaxation in travel and tourism restrictions should benefit these countries disproportionately.

Ex. 25

EPS Revision	12 Weeks			
	2020	2021		
China	0.9%	0.9%		
Hong Kong	(13.5%)	(6.6%)		
Korea	0.4%	(1.1%)		
Taiwan	7.5%	6.1%		
Singapore	(14.0%)	(4.0%)		
Malaysia	(6.6%)	9.8%		
Thailand	(12.8%)	(8.3%)		
Indonesia	(5.2%)	(0.9%)		
Philippines	(16.6%)	(9.6%)		
India	0.0%	2.1%		
Australia	(2.1%)	12.9%		
New Zealand	(4.7%)	10.7%		
MSCI Asia Pac Ex Jp	0.0%	1.4%		

Note: EPS % change in 12 weeks time prior to 2nd October 2020.

Source: I/B/E/S Data as of 10/02/2020 Ex. 26



Note: Earnings revisions ratio = (No. of estimates upgraded - No. of estimates downgraded) /

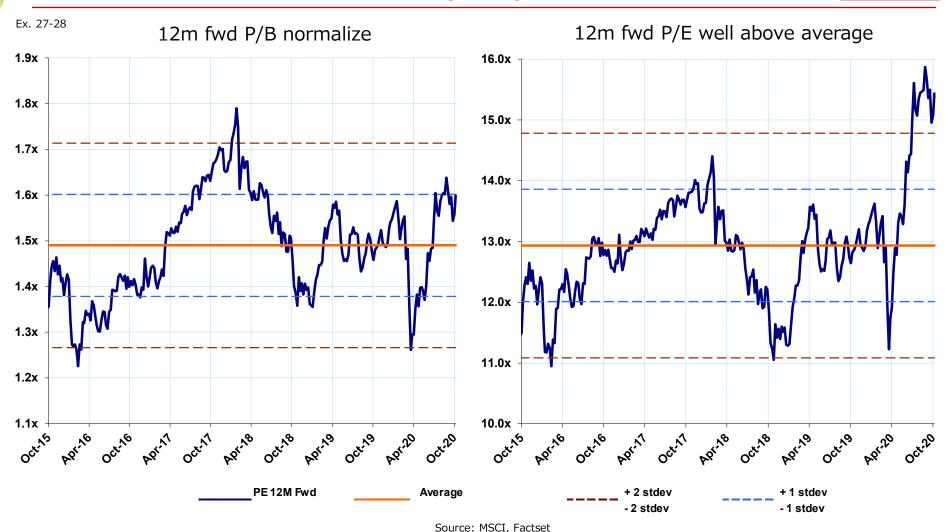
Total number of estimates

Source: I/B/E/S, MSCI, RIMES, Morgan Stanley Research

Data as at 09/22/2020

Equity Markets Outlook

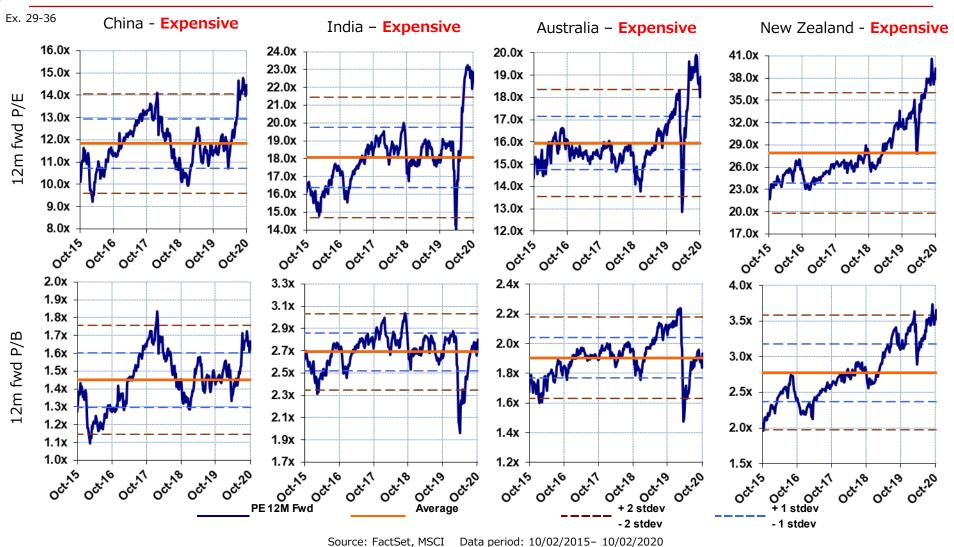
Valuation band – Global liquidity stretches valuation



Data period: 10/02/2015 - 10/02/2020

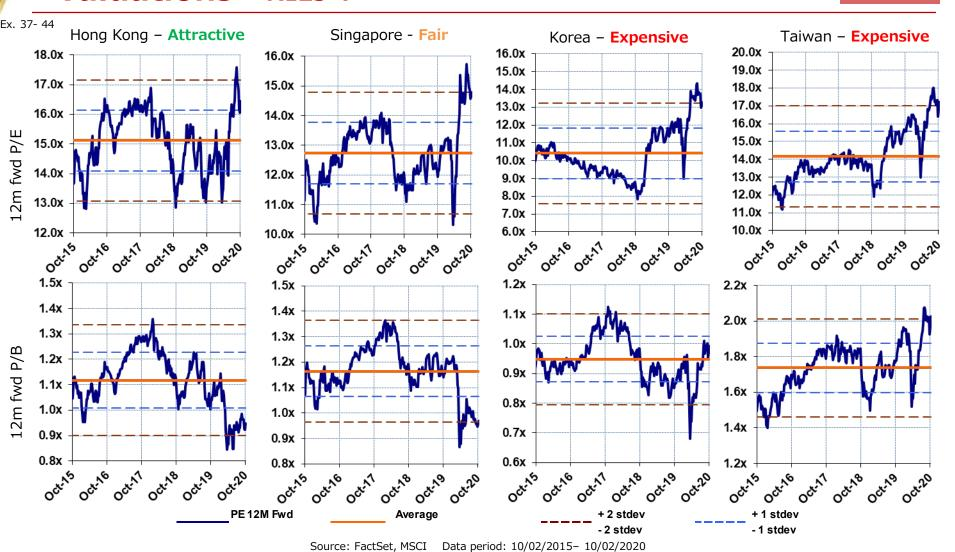
O

Valuations - China, India, and Oceania



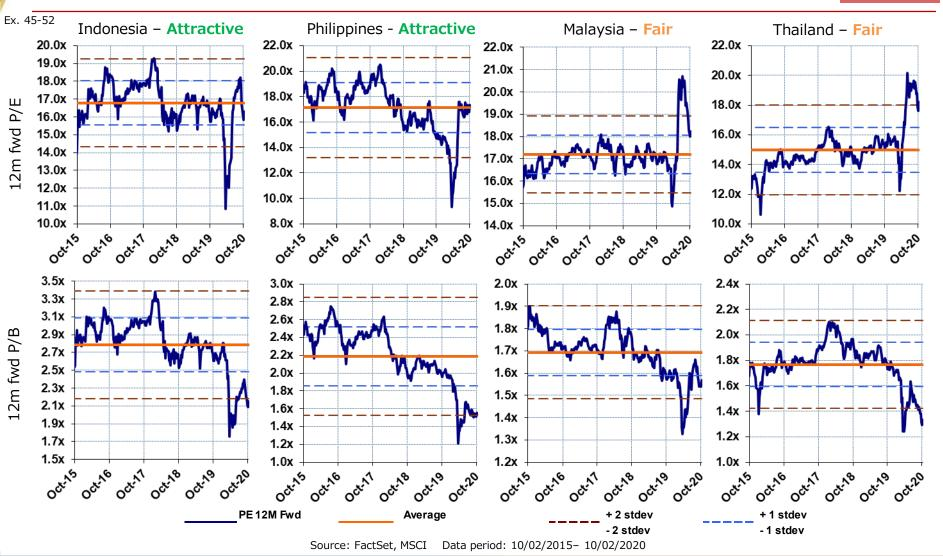
Equity Markets Outlook

Valuations - NIEs 4



Equity Markets Outlook

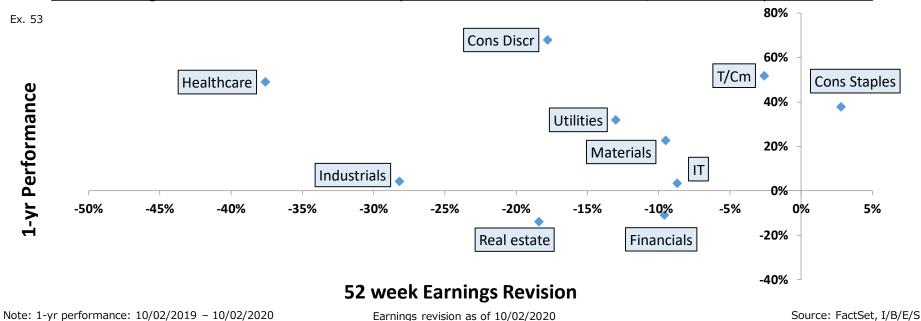
Valuations - ASEAN 5



China - Stretched valuations post rebound

- MSCI China was among the best performing indices amid Covid-19 as the swift lockdown proved to be effective in containing the virus, creating the path for a quick recovery. Most sectors had positive 1-year return to end of 3Q2020 as China shrugs off Covid-19.
- Valuation has become stretched and market could be range bound in the short-term, while US presidential election and related China policies may cause some volatility. However, we expect earnings recovery to drive stock performance in the mid- to long-term, and remain optimistic on China.
- In terms of industry preference, we continue to focus on consumer related business as China increasingly gears toward internal circulation.

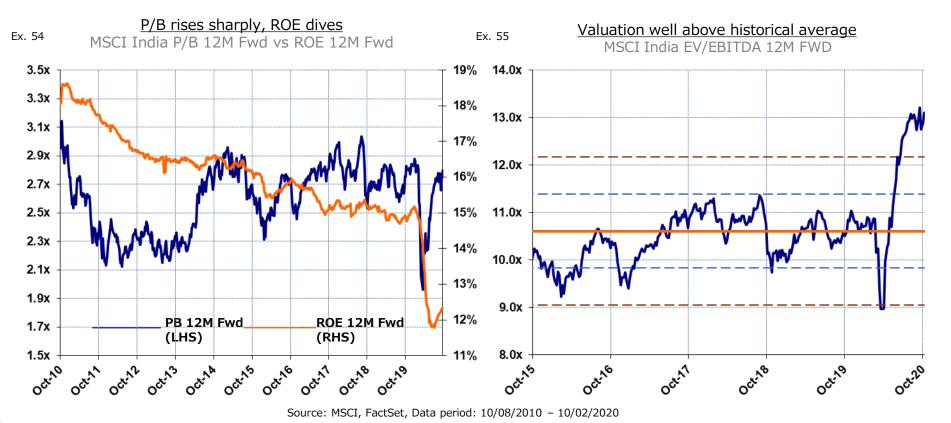
Moderate negative revision does not detract positive returns in most sectors; consumer staples stand out



Sumitomo Mitsui DS Asset Management

India – Valuation overshoots

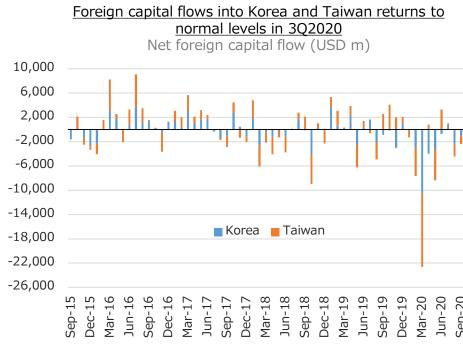
- MSCI India continued strong rebound as global liquidity piles into Indian equities.
- However, it is difficult to justify current valuations with weak ROE. Possible further downgrade of sovereign rating adds to headwinds.
- Covid-19 is still a major concern, but its trajectory appears as one cause of optimism as both new infections and death rate peaked at the end of 3Q, after cases surged around July. Expectation of earnings recovery is rising.



NIEs 4 – Selective on recovery progress

- **Hong Kong** Local recovery is slow as social distancing measures remain and no concrete schedule for return of tourism. Listing of China firms on HKEx is positive for HK's position as an equities hub but uncertainty of national security law lingers. Overall position relatively poor among NIEs 4.
- Singapore Relatively stable market in ASEAN with limited downside risk. Valuation is also undemanding.
- Taiwan Defensive market with attractive yield. Earnings revision has bottomed. Covid-19 well contained.
- Korea IT recovery on the way, but has higher Covid-19 risk and weaker macro conditions compared with Taiwan.



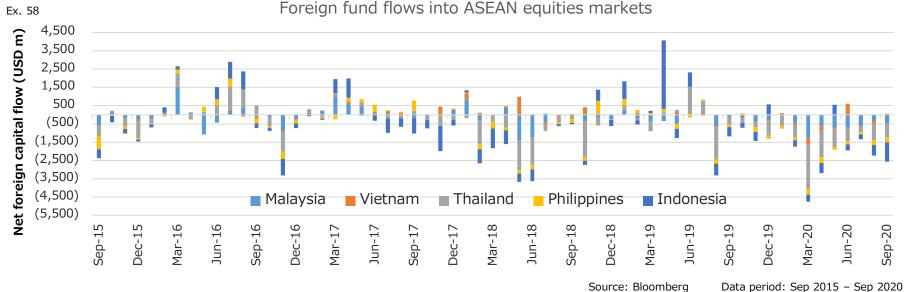


Source: Bloomberg

Data period: 09/30/2015 - 09/30/2020

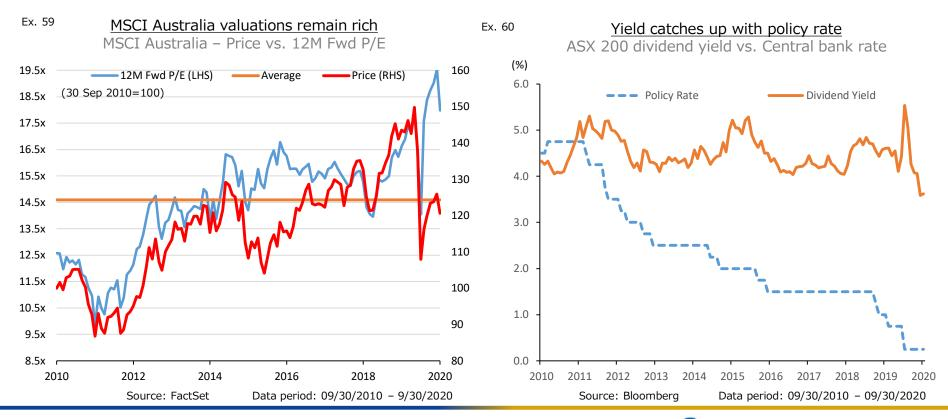
ASEAN 5 – Covid-19 uncertainty lingers

- Indonesia Government provides aggressive fiscal stimulus, generating some risk of sovereign ratings downgrade and capital outflow. New Covid-19 cases continues to rise in 3Q, slowing the recovery process.
- **Philippines** High uncertainty of economic recovery as new Covid-19 infections higher than regional neighbors while death rate shows no significant decline.
- Malaysia Defensive market with attractive yield and valuations. However, political uncertainty remains and may add to depreciation pressure of the ringgit. We are also watchful of renewed movement restrictions due to Covid-19 in the capital.
- **Thailand** Successful containment of COVID-19 as economy awaits an inbound tourism catalyst. Relatively high tolerance for capital outflow with CA surplus. New political uncertainty could slow recovery and lead to de-rating.
- **Vietnam** Bright spot among the ASEAN 5 as Covid-19 is well contained. Macro conditions solid. Little if any capital outflow compared with peers.



Oceania – Valuation drops from peak but still rich

- Valuation saw some correction from a surge to historic record on low interest rates, but remains rich. Melbourne, home to 1/5 of the country's population, is just emerging from lockdown as Australia's second wave subsides, creating conditions for a full scale recovery. Talks of allowing travel from New Zealand paves the way for normalization.
- Potential risk to certain sectors such as commodity export as relations with China deteriorating amid US-China tensions.



Introduction of Asia Research Center

The Asia Research Center, founded in Hong Kong in July 2017, conducts high-quality information gathering and analysis specialized in Asia & Pacific to enhance investment performance and strengthen information dissemination abilities. It also undertakes Asian macro analysis in the SMDAM global macro research team, collaborating with Asian equity analyst team located in Hong Kong, Shanghai, and Singapore.

Name	Junichi Sakaguchi	Tetsuji Sano	Patrick Pan	David Wu	
Nationality	Japan	Japan	China	New Zealand	
Time of joining	Dec 2002	May 2015	Sep 2017	Aug 2017	
Industry experience	28 years	26 years	6 years	9 years	
Title	Chief of the Center	Chief Asia Economist	Economist	Researcher	
Specialty	Company research	Asian macro economy	Macro economy in Greater China	Industry / social trend research	

Disclaimer

Please read this disclaimer carefully.

- This material is for non-Japanese institutional investors only.
- The research and analysis included in this report, and those opinions or judgments as outcomes thereof, are intended to introduce or demonstrate capabilities and expertise of Sumitomo Mitsui DS Asset Management Company, Limited (hereinafter "SMDAM"), or to provide information on investment strategies and opportunities. Therefore this material is not intended to offer or solicit investments, provide investment advice or service, or to be considered as disclosure documents under the Financial Instruments and Exchange Law of Japan.
- The expected returns or risks in this report are calculated based upon historical data and/or estimated upon the economic outlook at present, and should be construed no warrant of future returns and risks.
- Past performance is not necessarily indicative of future results.
- The simulated data or returns in this report besides the fund historical returns do not include/reflect any investment management fees, transaction costs, or re-balancing costs, etc.
- The investment products or strategies do not guarantee future results nor guarantee the principal of investments. The investments may suffer losses and the results of investments, including such losses, belong to the client.
- The recipient of this report must make its own independent decisions regarding investments.
- The opinions, outlooks and estimates in this report do not guarantee future trends or results. They constitute SMDAM's judgment as of the date of this material and are subject to change without notice.
- The awards included in this report are based on past achievements and do not guarantee future results.
- The intellectual property and all rights of the benchmarks/indices belong to the publisher and the authorized entities/individuals.
- This material has been prepared by obtaining data from sources which are believed to be reliable but SMDAM can not and does not guarantee its completeness or accuracy.
- All rights, titles and interests in this material and any content contained herein are the exclusive properties of SMDAM, except as otherwise stated. It is strictly prohibited from using this material for investments, reproducing/copying this material without SMDAM's authorization, or from disclosing this material to a third party.

Registration Number: The Director of Kanto Local Finance Bureau (KINSHO) No.399

Member of Japan Investment Advisers Association, The Investment Trusts Association, Japan and Type II Financial Instruments Firms Association

© Sumitomo Mitsui DS Asset Management Company, Limited